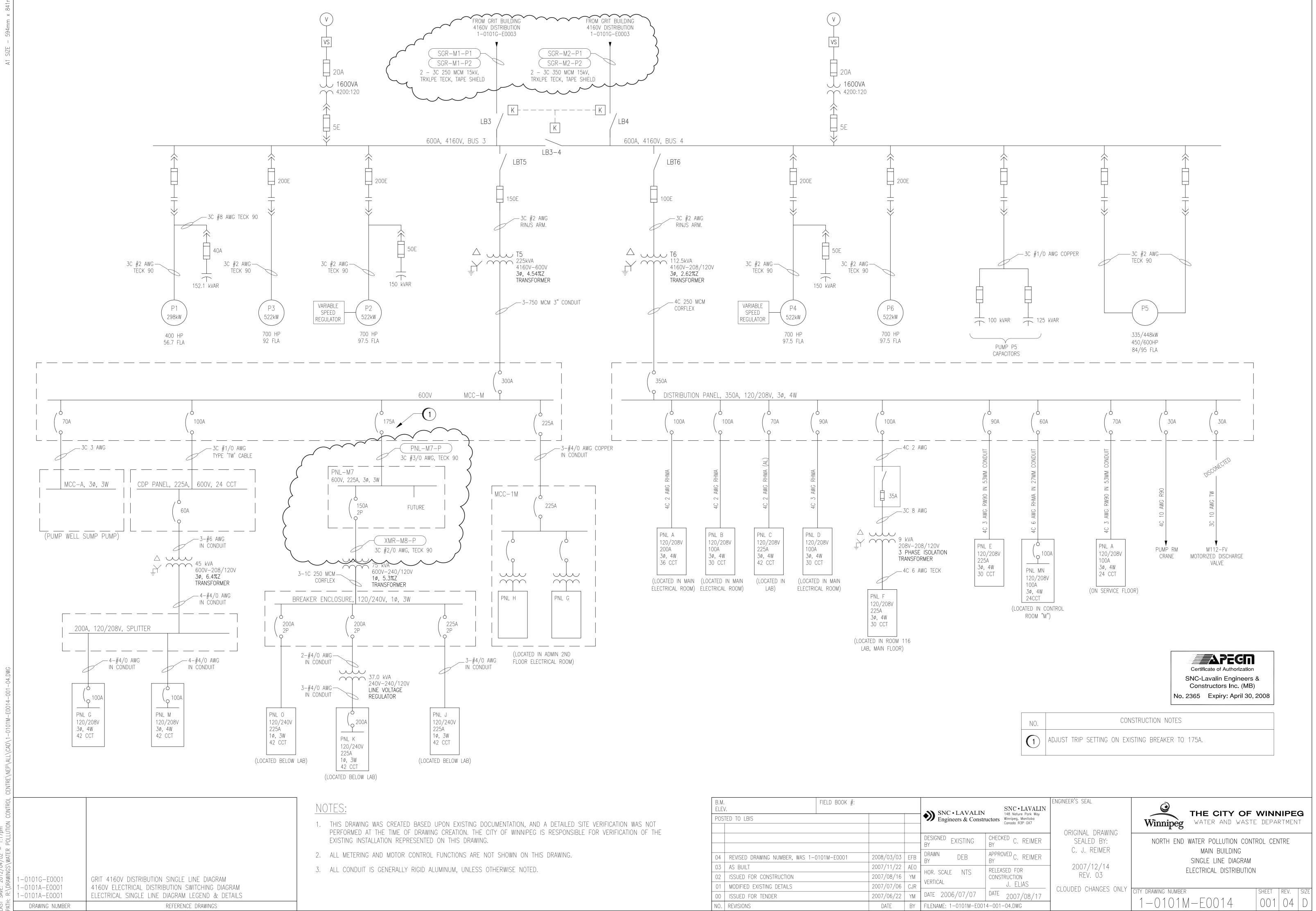

APPENDIX K – REFERENCE ELECTRICAL SINGLE LINE DRAWINGS

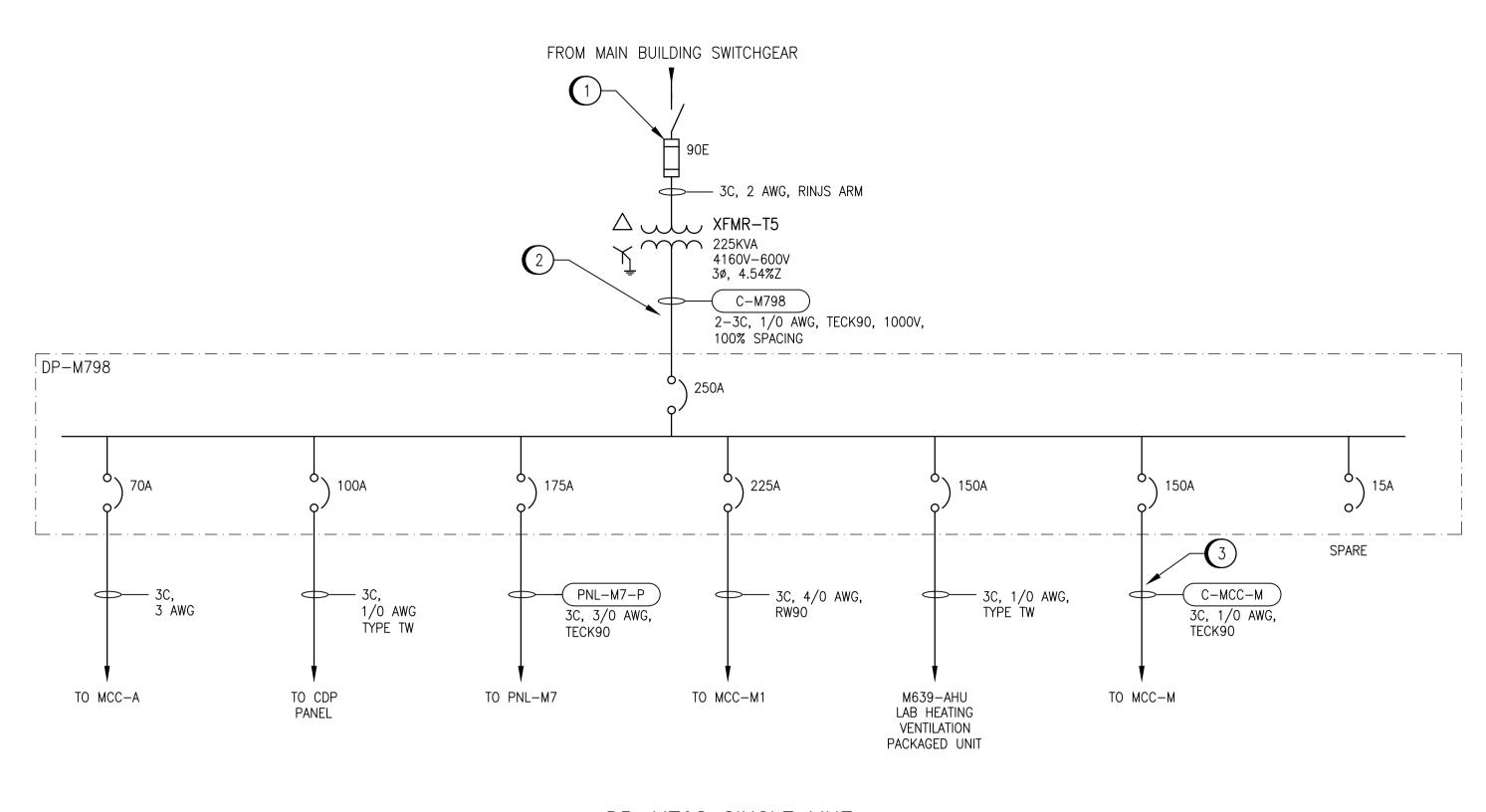
ITEM NO.	DRAWING NO.	DRAWING TITLE
1	1-0101M-	NORTH END WATER POLLUTION CONTROL CENTRE MAIN BUILDING
	E0014 R4	SINGLE LINE DIAGRAM ELECTRICAL DISTRIBUTION
2	1-0101M-	NORTH END POLLUTION CONTROL CENTRE MAIN BUILDING
	E0023	ELEVATION, SIGLE LINE AND SCHEDULE DP -M798
		TEMPORARY MCC-M REPLACEMENT PANELBOARD
3	1-0101G-	NORTH END POLLUTION CONTROL CENTRE PREAERATION AND GRIT
	E0003-R7	BUIDING SINGLE LINE DIAGRAM 4160V ELECTRICAL DISTRIBUTION



B.M. Elev		FIELD BOOK #:			
POS	TED TO LBIS)	
					DESIGN BY
04	REVISED DRAWING NUMBER, WAS 1-(0101M-E0001	2008/03/03	EFB	DRAWN BY
03	AS BUILT		2007/11/22	AEO	
02	ISSUED FOR CONSTRUCTION		2007/08/16	YM	HOR. S
01	MODIFIED EXISTING DETAILS		2007/07/06	CJR	VERTIC
00	ISSUED FOR TENDER		2007/06/22	YM	DATE
NO.	REVISIONS		DATE	BY	FILENA







DP-M798 SINGLE LINE SCALE: NTS

PANEL ID:						AMPS:		VOLTS:		P	HASE:		
	DP-M7	/98				400/	۹		600V		3P		
DESCRIPTION:	TEMPORAR	y distribut	TION PA	NEL		LOCATION:	BASEME	ENT					
MIN INTERRUPTING	G RATING:	14 KA		ERIES RATED LL BREAKERS FULLY RAT	TED	MOUNTING & OR	IENTATION:	X	SURFACE FLUSH MC		Γ	X]
PANEL MFG:	SQUARE D	(SCHNEIDE	ER)			MODEL:	I-LINE	HCP					
MAIN BREAKER:	400AF, BR	ANCH MOUI	NTED			TRIP RATING:	250A						
MODEL: SETTINGS:	LA					MAIN BREAKER T	YPE: TM						
BKR ID				DESCRIPTION			TYPE	TRIP (A)	SETTINGS	NOTE		WIRE	
CB-MCC-A		SUMP PUMP	MCC				TM	70					I
CB-CDP		CDP PANEL					TM	100					
CB-PNL-M7		BASEMENT D	ISTRIBUTI	ON PANEL			TM	175					
CB-MCC-M1		ADMIN. BUILD					TM	225					
CB-M639			,	LATION PACKAGED UNIT			TM	150	2				
CB-MCC-M		ELECTRICAL	ROOM MC	C			TM	150					
		SPARE					TM	15					
TOTAL CONNECTED) LOAD:	XX KVA				PHASE A:	XX.	X KVA			ХХ	ά	
DEMAND LOAD-SU	JMMER:	XX KVA				PHASE B:	XX.	X KVA			ХХ	(A	
DEMAND LOAD-WI	NTER:	XX KVA				PHASE C:		X KVA				(A	
		RS MUST M ZE AS PER		MINIMUM INTERRUPTI ATE DATA.	ING RA	ΓING.							

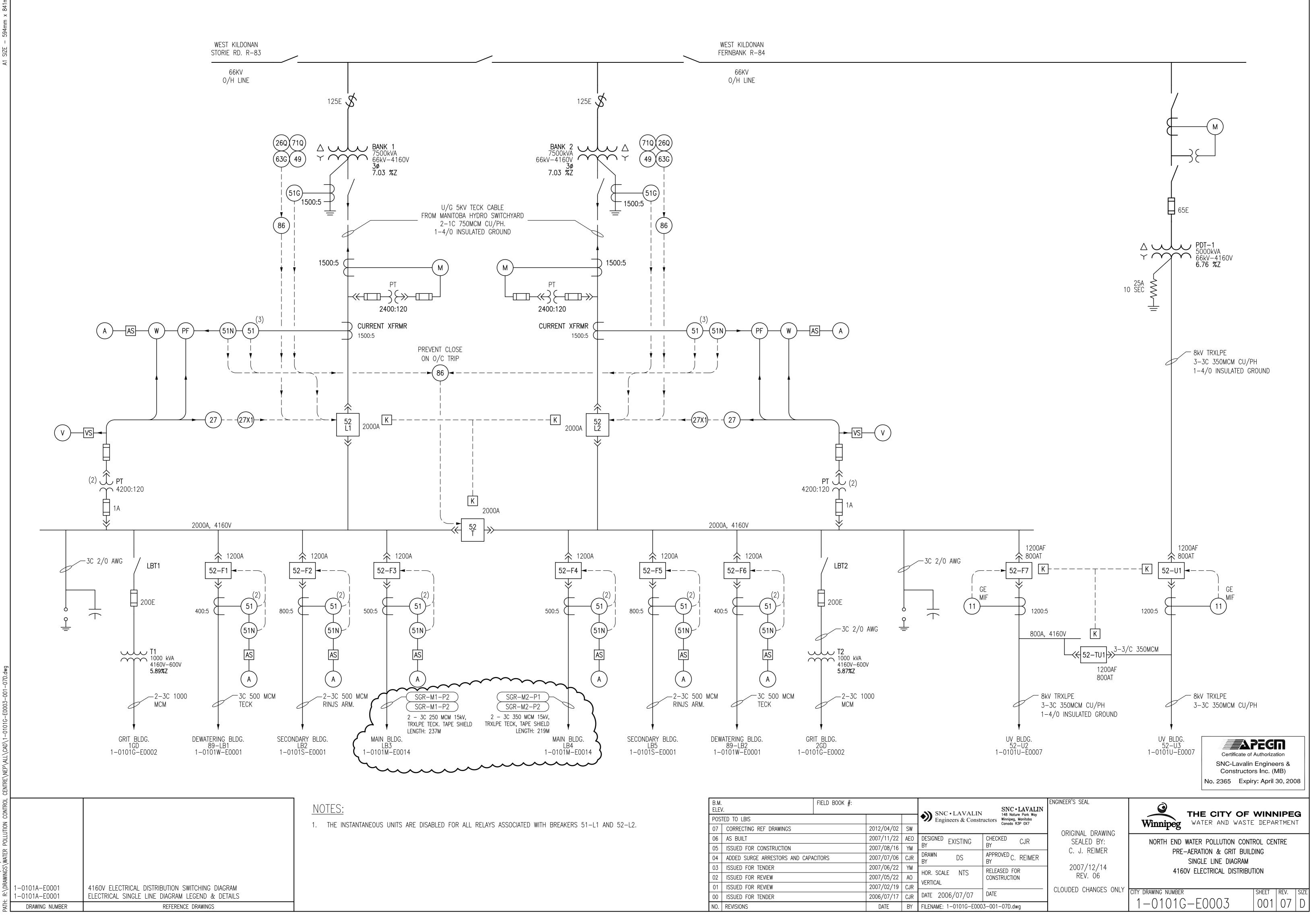
DP-M798 SCHEDULE

					-	•))	SNC- 148 No
						SNC · LAVALIN	Winnipe 204–78
						DESIGNED BY: T. CHURCH	CHECK
Certificate of Authorization						DRAWN BY: MJ. PERSSON	APPRO
SNC-Lavalin Inc.						^{SCALE:} AS SHOWN	ISSUI BY:
No. 4489			0047 (44 /05			DATE: 2013/10/16	DATE:
	00 NO.	ISSUED FOR CITY USE REVISIONS	2013/11/05 DATE	TMC DESIGN	CJR CHECK	CONSULTANT NO.:	

	WIRE:			
	30	1		
χ	TOP FI	ED		
	BOTTO		ED	
	LOAD	ØA	øB	øC
	(1/\/\)	1 "	1.0	1.0
	(KVA)		V	V
	(KVA)		X	X
			X X	X X v
			X X X	X X X
			X X X X	X X X X
			X X X X X	X X X X X
		X X X X X X X X	X X X X X X X	X X X X X X X

C —LAVALIN INC. Nature Park Way ipeg, MB, Canada R3P 0X7 -786—8080	ENGINEER'S SEAL	THE CITY OF WINNIPEG WINNIPEG WATER AND WASTE DEPARTMENT						
ECKED BY: C. REIMER	NORTH END WATER POLLUTION CONTROL CENTRE							
PROVED BY:		MAIN BUILDING						
C. REIMER		ELEVATION, SINGLE LINE AND SCHEDULE						
SUED FOR CONSTRUCTION		DP-M798						
B. STATION E: 2013/11/05		TEMPORARY MCC-M REPLACEMENT PANELBOA	RD					
2010/11/00		CITY DRAWING NUMBER SHEET RE	EV. SIZE					
		1-0101M-E0023 001 0	0 A1					

1-0101M-E0023-001-00.dwg



B.M. Elev		FIELD BOOK #:					
	TED TO LBIS			\bigotimes_{E}^{S}			
07	CORRECTING REF DRAWINGS		2012/04/02	SW			
06	AS BUILT		2007/11/22	AEO	DESIGNE		
05	ISSUED FOR CONSTRUCTION	2007/08/16	YM	BY			
04	ADDED SURGE ARRESTORS AND CAPA	2007/07/06	CJR	DRAWN BY			
03	ISSUED FOR TENDER		2007/06/22	YM			
02	ISSUED FOR REVIEW	2007/05/22	AO	HOR. S			
01	ISSUED FOR REVIEW		2007/02/19	CJR	VERTICA		
00	ISSUED FOR TENDER	2006/07/17	CJR	DATE 2			
NO.	REVISIONS		DATE	BY	FILENAM		